1956 Elections Summary

Elections were held on Thursday 6th December, 1956. The Supervisor of Elections was L. A. Chase and the Deputy Supervisor of Elections was Mr. C. A. Ramsey.

Six hundred and ninety-three (693) Election Officers were deployed at the Polling Stations as follows:

No. of Officers
12
15
182
374
110
693

Table 1: Number of election officers deployed at polling stations (1956)

Sixty-three (63) candidates were nominated as follows:

Political Party	No. of Candidates Nominated
Daybadas Labayy	
Barbados Labour Party (BLP)	19
Democratic Labour Party (DLP)	16
	10
Progressive Conservative Party	
(PCP)	13
People's Progressive	
Movement (PPM)	4
Independents (IND)	11
Total no. of candidates	63

Table 2: Number of candidates nominated by political party (1956)

There were 103,290 registered electors, 42,986 males and 60,304 females. 62,274 electors voted, 46% or 28,845 were males and 54% or 33,429 were females. The BLP received

Electoral and Boundaries Commission - Free and Fair®

49%, DLP -20%, PCP -21%, PPM -0.02% and IND 0.08% of the votes cast with the remaining percentage (9.9%) being spoilt votes.

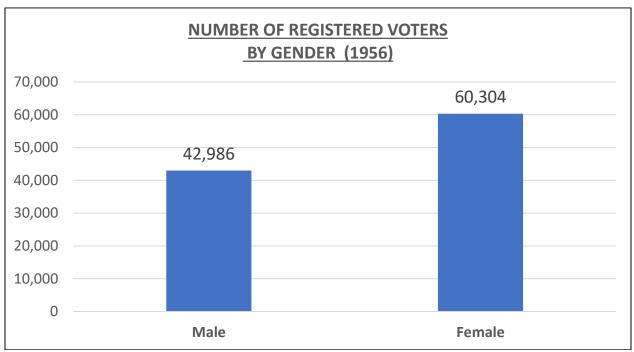


Figure 1: Number of registered voters by gender (1956)

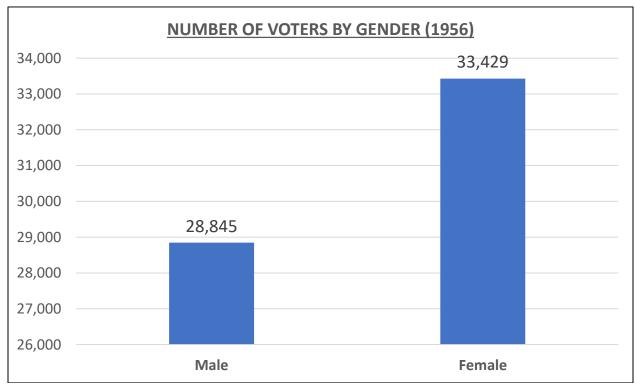


Figure 2: Number of voters by gender (1956)

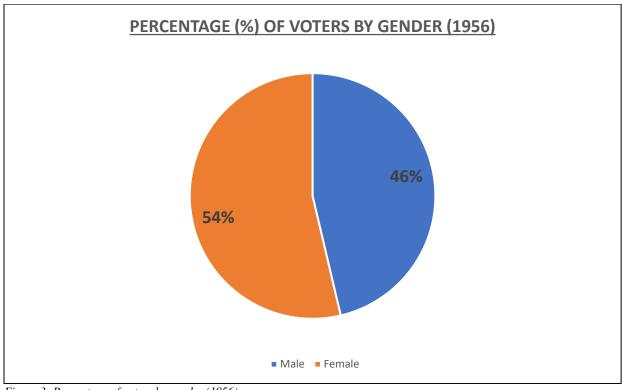


Figure 3: Percentage of voters by gender (1956)

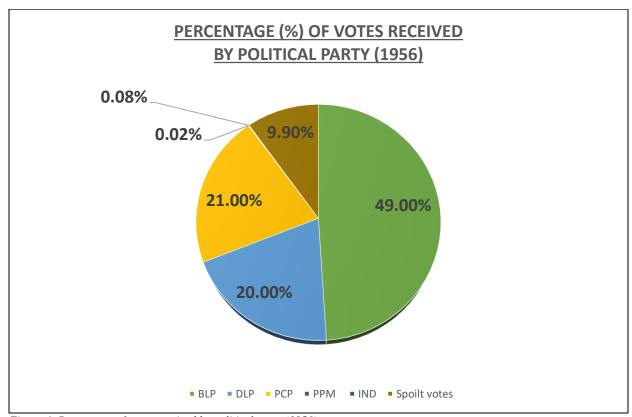


Figure 4: Percentage of votes received by political party (1956)

Electoral and Boundaries Commission - Free and Fair©

Twenty-four (24) candidates; two (2) for each of the twelve (12) constituencies were elected to the House of Assembly as follows:

Political Party	No. of Candidates Nominated
Barbados Labour	
Party (BLP)	15
Democratic Labour	
Party (DLP)	4
Progressive	
Conservative Party	
(PCP)	3
Paopla's Progressive	
People's Progressive	0
Movement (PPM)	U
Independents (IND)	2
Total no. candidates	
nominated	24

Table 3: Number of candidates elected to the House of Assembly by political party (1956)

The table below shows the Constituencies, the names of the Candidates, the Party each Candidate represented, and the number of votes cast for each Candidate:

CONSTITUENCY	CANDIDATES	PARTY	VOTES CAST
Bridgetown	E. D. Mottley	PCP	2,732
	T. W. Millar	BLP	1,455
	A. E. S. Lewis	DLP	711
	J. E. Brome	IND	98
St. Michael	Mencea E. Cox	BLP	8,857
	T. O. Bryan	BLP	7,648
	E. C. Hewitt	PCP	5,071
	C. H. Broome	DLP	3,158
	J. A. Tudor	DLP	1,387
	K. K. King	IND	425
Christ Church	C. E. Talma	IND	4,151
	Fred C. Goddard	PCP	3,632
	C. B. Jones	BLP	1,890
	Douglas P. Lynch	DLP	1,071
	R. Eversley	IND	93



Electoral and Boundaries Commission – Free and Fair©

St. George	H. A. Dowding	PCP	3,069
6	Freddie E. Millar	BLP	2,760
	H. F. G. Rocheford	BLP	2,252
	Errol W. Barrow	DLP	1,700
	Grafton Clarke	IND	119
St. Philip	Wynter A. Crawford	DLP	2,567
1	D. DaC. Garner	BLP	2,405
	H. L. Smith	PCP	2,100
	C. Fields	DLP	2,009
St. John	Luther St.A. Thorne	BLP	1,332
	V. B. Vaughn	BLP	1,275
	C. A. Speede	DLP	977
	Owen T. Allder	PPM	965
	Jack S. B. Dear	PCP	608
	Evans McG. Webster	IND	193
	S. Linton	PPM	140
	G. W. Maynard	IND	94
	J. A. LeV. Wilson	IND	66
	A. H. A. Lewis	DLP	54
St. Joseph	Grantley H. Adams	BLP	2,166
-	Lloyd E. Smith	BLP	2,046
	J. N. Kellman	DLP	388
	L. L. Gill	PCP	346
St. James	E. St A. Holder	BLP	2,820
	C. B. Searles	BLP	2,449
	E. L. Carmichael	PCP	1,328
	A. G. Johnson	DLP	593
	George B. Niles	PCP	516
St. Thomas	Ronald A. Mapp	BLP	2,215
	Hugh G. S. Cummins	BLP	1,976
	C. A. Gill	IND	475
	W. D. Rudder	PCP	262
	W. W. Reece	PCP	264
	D. F. Blackett	IND	120
	George V. Batson	PPM	110
	G. C. Pilgrim	DLP	67
St. Andrew	Ermine E. Bourne	BLP	1,320
	Frederick G. Smith	DLP	1,140
	J. A. Haynes	PCP	737
St. Peter	Frank L. Walcott	IND	1,718
	Kenmore N. Husbands	BLP	1,631
	E. F. L. Morris	BLP	1,141



Electoral and Boundaries Commission – Free and Fair©

	T. S. Chandler	DLP	825	
St. Lucy	James C. Tudor	DLP	1,533	
	J. E. Branker	DLP	1,470	
	H. C. Rock	BLP	1,029	
	L. B. Brathwaite	PPM	480	
	A. C. Kirton	PCP	395	

Table 4: Number of votes cast for political candidates (1956)